# The Long-Run Effects of Corporate Tax Reforms

Isaac Baley UPF, CREI and CEPR **Andrés Blanco** U of Michigan

Stabilization policies: Lessons from the COVID-19 crisis

December, 2021

- Key source of revenue in OECD countries
  - Corporate income tax (CIT) is 10% total revenue  $\bigcirc$
- General decreasing trend over last 40 years
  - $\circ~$  CIT decreased from 42% to 21%
- Reforms are **very persistent** at the country-level
  - In U.S., three CIT reforms over last 40 years

- Key **source of revenue** in OECD countries
  - $\circ\,$  Corporate income tax (CIT) is 10% total revenue  $\bigcirc\,$
- General decreasing trend over last 40 years
  - $\circ~$  CIT decreased from 42% to 21%
- Reforms are **very persistent** at the country-level
  - In U.S., three CIT reforms over last 40 years

"...raising the rate from 21 to 28%, to help fund critical investments in infrastructure, clean energy, R & D, and more to maintain the competitiveness of the US and grow the economy".

President Biden, American Jobs Plan, 3/21

## What do we do

• How do corporate tax reforms affect ...

aggregate productivity? firms' market value? business cycles? Key: Private investment

## What do we do

 How do corporate tax reforms affect ... aggregate productivity? firms' market value? business cycles?

Key: Private investment

- Develop a **micro-founded** investment model
  - Heterogeneity: firm-level productivity shocks
  - Investment frictions: fixed cost + irreversibility
  - Taxes: corporate/personal income, capital gains, deductions
- Study effect of corporate taxation on three macro outcomes
  - **1.** Capital allocation:  $\mathbb{V}[\log mpk]$
  - **2.** Capital valuation: Aggregate marginal q
  - 3. Capital fluctuations: IRF to aggregate productivity shocks

• Result 1: Economy with taxes and frictions

#### $\Leftrightarrow$

Economy <u>without</u> taxes and <u>re-scaled</u> frictions

- Result 2: Capital allocation drives valuation and fluctuations
- Result 3: Measure macro outcomes with a few micro moments
- Application: A reduction in corporate income tax...
  - $\checkmark~$  improves capital allocation
  - $\checkmark~$  decreases capital valuation
  - $\checkmark~$  accelerates capital fluctuations

# **Step 1:**

# A parsimonious investment model

## Technology, shocks, and frictions

#### • Production technology

• Firms produce output using capital

$$y_s = u_s^{1-\alpha} k_s^{\alpha}, \quad \alpha < 1$$

 $\circ u$ , idiosyncratic productivity:

 $\circ k$ , uncontrolled capital:

ity: 
$$\operatorname{dlog}(u_s) = \mu \, \mathrm{d}s + \sigma \, \mathrm{d}W_s$$
  
 $\operatorname{dlog}(k_s) = -\xi^k \, \mathrm{d}s$ 

• Fixed adjustment cost

$$\theta_s = \theta u_s$$

• Paid for each non-zero investment  $\Delta k_s \neq 0$ 

• Price wedge

$$p(\Delta k_s) = p^{buy} \mathbb{I}(\Delta k_s > 0) + p^{sell} \mathbb{I}(\Delta k_s < 0), \qquad p^{buy} - p^{sell} > 0$$

• Used capital (adverse selection, specificity, search, VAT...)

#### Firm investment problem

• When and how much to invest  $\{T_h, \Delta k_{T_h}\}_{h=1}^{\infty}$ ?

$$V(k_{0}, u_{0}) = \max_{\{T_{h}, \Delta k_{T_{h}}\}_{h=1}^{\infty}} \mathbb{E}_{0} \left[ \int_{0}^{\infty} Q_{s} \pi_{s} \, \mathrm{d}s - \sum_{h=1}^{\infty} Q_{T_{h}} \left( \underbrace{\theta_{T_{h}}}_{\text{fixed cost}} + \underbrace{p(\Delta k_{T_{h}}) \Delta k_{T_{h}}}_{\text{investment}} \right) \right]$$

$$(\text{profits}) \qquad \pi_{s} = Ay_{s}$$

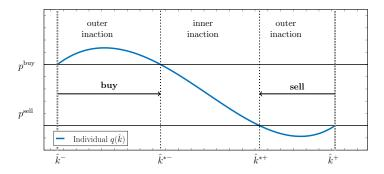
$$(\text{discount}) \qquad Q_{s} = e^{-\rho s}$$

$$(\text{prices}) \qquad p(\Delta k_{s}) = p^{buy} \mathbb{I}(\Delta k_{s} > 0) + p^{sell} \mathbb{I}(\Delta k_{s} < 0)$$

- Redefine state: capital-productivity ratio  $\hat{k} \equiv \log(k/u)$ 
  - Frictionless:  $\hat{k}_s$  is constant  $\forall s$
  - $\circ \text{ Uncontrolled:} \quad \mathrm{d} \hat{k}_s \; = \; -\nu \, \mathrm{d} s \; + \; \sigma \, \mathrm{d} W_s, \quad \nu \; \equiv \; \xi^k + \mu$

## Optimal investment policy

- Policy:  $\mathcal{K} \equiv \{\hat{k}^- < \hat{k}^{*-} < \hat{k}^{*+} < \hat{k}^+\}$
- Individual Tobin's q:  $q(\hat{k}) \equiv \frac{\partial V(k,u)}{\partial k} = v'(\hat{k})e^{-\hat{k}}$

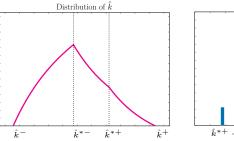


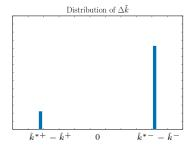
- $\star\,$  Individual  $q(\hat{k})$  is not a sufficient statistic for investment
- $\star\,$  Correlated adjustment sign

## Aggregation

- Continuum of firms, all risk is idiosyncratic
- Steady-state density  $g(\hat{k})$ , key moments:  $\mathbb{E}[\hat{k}], \mathbb{V}[\hat{k}]$  (KFE)
- Observable statistics in microdata:
  - Investment:  $\Delta \hat{k}_h = \hat{k}^{*-} \hat{k}^- > 0 \quad (\hat{k}^{*+} \hat{k}^+ < 0)$
  - Duration of inaction:  $\tau_h = T_h T_{h-1}$
  - Age of capital:

$$a_s = s - \max\{T_h : T_h < s\}$$





# **Step 2:**

## Three macroeconomic outcomes

- Outcomes: capital allocation, valuation, and fluctuations
- Strategy:

$$\underbrace{\text{Optimality}}_{\text{HJB}} + \underbrace{\text{Distribution}}_{\text{KFE}} = \underbrace{\text{Macro outcomes}}_{\mathbb{E}[\text{HJB} \times \text{KFE}]}$$

# (1) Capital Allocation

(Mis)allocation  $\equiv$  Dispersion of log marginal products

 $\mathbb{V}[\log mpk] = (1-\alpha)^2 \mathbb{V}[\hat{k}]$ 

- Investment frictions as a source of misallocation
  - Frictionless:  $\mathbb{V}[\hat{k}] = 0$

• With frictions:  $\mathbb{V}[\hat{k}] > 0$ 

• Recovering  $\mathbb{V}[\hat{k}]$  with microdata

 $(\hat{k}^{*\pm} = \mathbb{E}[\hat{k}], \nu > 0) \qquad \mathbb{V}[\hat{k}] = \overline{\mathbb{E}}[\Delta \hat{k}^2 \phi(\Delta \hat{k})] \quad \text{with} \quad \phi(\Delta \hat{k}) = \frac{\Delta k}{\overline{\mathbb{K}}[\Delta \hat{k}]}$ 

- Similar mappings for  $\mathbb{E}[\hat{k}], \hat{k}^{*-}, \hat{k}^{*+}, \sigma, \nu \longrightarrow$
- Variance decomposition for frictions (in paper)

## (2) Capital Valuation

Aggregate  $q \equiv$  weighted average of individual q

$$q = \frac{1}{p} \int q(\hat{k}) \omega(\hat{k}) g(\hat{k}) d\hat{k} = \frac{\mathbb{E}[v'(k)]}{p \mathbb{E}[e^{\hat{k}}]}$$

. . ^ . .

where 
$$q(\hat{k}) = v'(\hat{k})e^{-\hat{k}}, \quad \omega(\hat{k}) = \frac{e^{\hat{k}}}{\mathbb{E}[e^{\hat{k}}]}, \quad p = \overline{\mathbb{E}}[p(\Delta \hat{k})]$$

• Investment frictions affect marginal valuations

- Frictionless: q = 1
- With frictions:  $q \neq 1$
- Define  $\mathcal{P}$ : capital gains/loses accrued after reseting

$$\mathcal{P}(\hat{k}) \equiv \begin{cases} p^{buy}/p - 1 & \text{for all} & \hat{k} \leq \hat{k}^{*-} \\ p^{sell}/p - 1 & \text{for all} & \hat{k} \geq \hat{k}^{*+} \end{cases}, \quad \mathcal{P}(\hat{k}) \in \mathbb{C}^2$$

# (2) Capital Valuation

Proposition: Aggregate q and steady-state moments

$$q = \frac{1}{r} \left( \underbrace{\frac{\alpha A \hat{Y}}{p \hat{K}} + \frac{\sigma^2}{2} - \nu}_{\text{Productivity}} - \underbrace{\frac{\overline{\mathbb{C}ov} \left[\Delta \hat{k}, \mathcal{P}(\Delta \hat{k})\right]}{\overline{\mathbb{E}}[\tau]}}_{\text{Irreversibility}} \right)$$
  
where  $\frac{\hat{Y}}{\hat{K}} \equiv \frac{\mathbb{E}[e^{\alpha \hat{k}}]}{\mathbb{E}[e^{\hat{k}}]} \approx \exp\left\{-(1-\alpha)\left(\mathbb{E}[\hat{k}] + \frac{\alpha}{2}\mathbb{V}[\hat{k}]\right)\right\}$ 

• Productivity

 $\circ \ \text{Scarcity} \ (\mathbb{E}[\hat{k}] \Uparrow, q \Downarrow) + \text{Misallocation} \ (\mathbb{V}[\hat{k}] \Downarrow, q \Uparrow)$ 

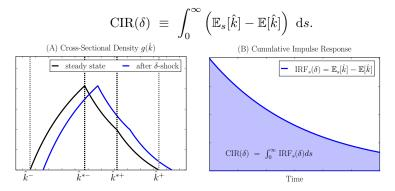
#### • Irreversibility

 $\circ~$  Firms buy expensive and sell cheap  $(q\Downarrow)$ 

 $\star$  q is monotonic! <u>Sufficient statistic</u> for aggregate investment

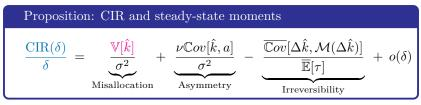
## (3) Capital Fluctuations

- MIT shock  $\delta$  reduces all firms' productivity:  $\hat{k}_0 = \hat{k}_{-1} + \delta$
- Aggregate capital's transitional dynamics



- Investment frictions as a source of persistence
  - Frictionless: CIR = 0
  - With frictions: CIR > 0

## (3) Capital Fluctuations (cont...) $\bigcirc$



Misallocation

◦ Insensitivity to shocks (CIR  $\uparrow$ )

• Asymmetry

∘ Downsizing (CIR  $\Uparrow$ ) vs. upsizing (CIR  $\Downarrow$ )

#### • Irreversibility

• Persistent deviations above steady-state (CIR  $\uparrow$ )

$$\mathcal{M}(\hat{k}) = \begin{cases} \frac{\mathbb{E}[\mathbb{P}^+(\hat{k})]}{\mathbb{P}^{-+}} (\mathbb{E}^-[\hat{k}] - \mathbb{E}[\hat{k}]) \overline{\mathbb{E}}^-[\tau] & \text{for all} \quad \hat{k} \le \hat{k}^{*-} \\ \frac{\mathbb{E}[\mathbb{P}^-(\hat{k})]}{\mathbb{P}^{+-}} (\mathbb{E}^+[\hat{k}] - \mathbb{E}[\hat{k}]) \overline{\mathbb{E}}^+[\tau] & \text{for all} \quad \hat{k} \ge \hat{k}^{*+} \end{cases} \quad \mathcal{M}(\hat{k}) \in \mathbb{C}^2$$

# **Step 3:**

## Introduce corporate taxes

#### Corporate tax schedule

- 4 instruments: ٠
  - $t^c$ Corporate income tax  $t^p$  Personal income tax
  - $\xi^d$ Depreciation allowance  $t^g$

 $(\rightarrow)$ 

- Capital gains tax
- Pay t<sup>c</sup> on cash flow net of deductions
  - **Profitability:**  $A \rightarrow (1 t^c)A$
- No arbitrage between bonds and stocks

 $\rho \to \left(\frac{1-t^p}{1-t^q}\right)\rho$ **Discount:** 

PDV of deductions

$$z \equiv \ \frac{\xi^d}{r\frac{1-t^p}{1-t^g} + \xi^d} < 1 \implies \begin{cases} \mathbf{Prices:} & p(\Delta k) \to (1-t^c z) p(\Delta k) \\ \mathbf{Fixed \ costs:} & \theta \to (1-t^c z) \theta \end{cases}$$

Decompose value function 

$$V(k,u,d) = \frac{1-t^p}{1-t^g} \left[ uv(\hat{k}) + t^c zd \right]$$

#### After-tax investment frictions

$$\mathcal{K} = \underbrace{\hat{k}^{ss}}_{\text{frictionless}} + \underbrace{\mathcal{X}(\tilde{\theta}, \tilde{p}^{buy}, \tilde{p}^{sell})}_{\text{dynamic}}$$

a Frictionless policy  $\hat{k}^{ss}$  reflects user cost:

$$\hat{k}^{ss} = \frac{1}{1-\alpha} \log \left( \left( \frac{1-t^c}{1-t^c z} \right) \frac{\alpha A}{p \tilde{\mathcal{U}}} \right), \qquad \tilde{\mathcal{U}} \equiv \frac{1-t^p}{1-t^g} \rho + \xi^k - \sigma^2$$

**b** Dynamic policy  $\mathcal{X}$  depends exclusively on after-tax frictions

$$\tilde{\theta} \ \equiv \ \left(\frac{1-t^c z}{1-t^c}\right) \frac{\theta}{Ae^{\alpha \hat{k}^{ss}}}, \qquad \tilde{p}^{buy} - \tilde{p}^{sell} \ \equiv \ \left(\frac{1-t^c z}{1-t^c}\right) \frac{p^{buy} - p^{sell}}{Ae^{(\alpha-1)\hat{k}^{ss}}}$$

and solves standard "menu cost" model

$$\mathcal{V}(x) = \max_{\tau, \Delta x} \mathbb{E}\left[\int_{0}^{\tau} e^{-\tilde{r}\tau} \left(e^{\alpha x_{s}} - \alpha e^{x_{s}}\right) \mathrm{d}s + e^{\tilde{r}\tau} \left(-\tilde{\theta} + \tilde{p}(\Delta x)(e^{x_{\tau} + \Delta x} - e^{x_{\tau}}) + \mathcal{V}(x_{\tau} + \Delta x)\right)\right]$$

#### Discussion of after-tax frictions

- Assume **reduction** in corporate income tax  $t^c \downarrow$
- <u>After-tax</u> fixed cost falls:

$$\tilde{\theta} \propto \left(\frac{1-t^c z}{1-t^c}\right)^{\frac{1}{1-\alpha}} \theta$$

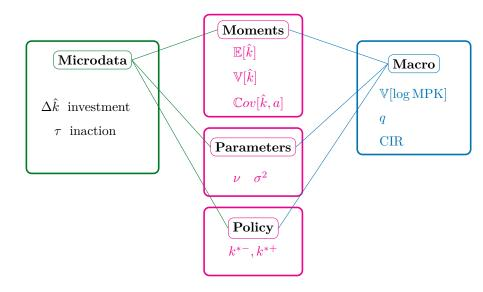
- ★ Derivative of  $\tilde{\theta}$  with  $t^c$  is positive
- $\star\,$  Sectors with higher fixed costs more sensitive to tax cut
- <u>After-tax</u> price wedge does not change:

$$\tilde{p}^{buy} - \tilde{p}^{sell} = \frac{\alpha}{\tilde{\mathcal{U}}} \frac{p^{buy} - p^{sell}}{p}$$

- $\star\,$  Derivative of  $\tilde{p}^{buy} \tilde{p}^{sell}$  with  $t^c$  is zero
- $\star\,$  NO effects on price wedge!

# Step 4: Empirical application

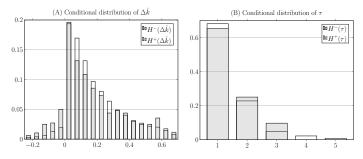
#### Measure macro outcomes with microdata



#### Microdata

- Establishment-level annual data from Chile, 1980-2011
- Capital stock k: Perpetual Inventory Method
- Changes in  $\Delta \hat{k}$ :

$$\Delta \hat{k}_s = \begin{cases} \log\left(1 + \Delta k_s / k_{s-1}\right) & \text{if} & |\Delta k_s| > 1\% \\ 0 & \text{if} & |\Delta k_s| < 1\% \end{cases}$$



• Recover cross-sectional moments  $\mathbb{E}[\hat{k}], \mathbb{V}[\hat{k}]$ 

#### Calibration and Estimation

• Externally-set parameters: match Chilean averages 1980–2011

► Taxes:

$ au^p$	$ au^g$	$ au^c$	$\xi^d$	z
0.471	0.471	0.260	0.070	0.547

► Technology:

ρ	$\mu$	$\alpha$	$p^{\mathrm{buy}}$	$p^{\mathrm{sell}}$
0.066	0.033	0.720	2.000	1.900

• 
$$(p^{\text{buy}}, p^{\text{sell}})$$
 :  $Y/K = 0.36$   
•  $p^{\text{buy}} - p^{\text{sell}}$  to match price wedge of 5%

• Estimated parameters with microdata

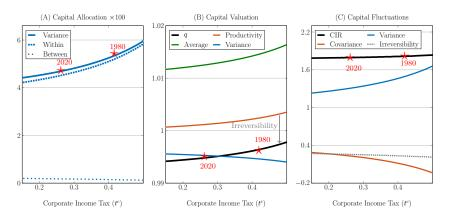
-

## A reduction in corporate income tax $t^c$ ...

- 1 Decreases  $\mathbb{V}[\log mpk]$
- **2** Decreases q
- **3** Decreases CIR

(lowers fixed cost, improves allocation) (abundant capital)

(accelerates propagation)



## Recap: Three new insights

• Result 1: Economy with taxes and frictions

# Economy without taxes and re-scaled frictions

- Result 2: Capital allocation drives valuation and fluctuations
- Result 3: Measure macro outcomes with a few micro moments
- Application: A reduction in corporate income tax...
  - $\checkmark~$  improves capital allocation
  - $\checkmark~$  decreases capital valuation
  - $\checkmark~$  accelerates capital fluctuations

Corporate tax reforms **effectively change** investment frictions ... affecting the dynamic component of investment, and ... structurally changing how the macroeconomy works.

## Backup

- A1. Contributions
- A2. Importance of Corporate Taxes
- A3. General Hazard Model
- A4. Firm Policy and HJB
- A5. Distributions and KFE
- A6. Measuring misallocation
- A7. CIR and cumulative deviations
- A8. Taxes in the model
- A9. Two benchmark cases
- A10. Observability

# A1. Contributions

## **\*** Contributions

#### • Long-run effects of corporate tax reforms

- Summers (81), Poterba and Summers (83), King and Fullerton (84), Auerbach (86), Auerbach and Hines (86), Hassett and Hubbard (02), Barro and Furman (18)
- $\circ~$  Miao (19), Gourio and Miao (10), Miao and Wang (14)

We reduce complex interactions to rescaling of frictions, exploit microdata

## **\*** Contributions

#### • Long-run effects of corporate tax reforms

- Summers (81), Poterba and Summers (83), King and Fullerton (84), Auerbach (86), Auerbach and Hines (86), Hassett and Hubbard (02), Barro and Furman (18)
- $\circ~$  Miao (19), Gourio and Miao (10), Miao and Wang (14)

We reduce complex interactions to rescaling of frictions, exploit microdata

#### • Short-run stimulus effects

Hall and Jorgenson (67), House and Shapiro (08), Ohrn (18), Yagan (18), Zwick and Mahon (18), Maffini, Xing, Devereux (19), Lerche (19), Matray and Boissel (20), Chen et.al. (21), Winberry (21)

We focus on long-run and new dimensions of capital behavior

## **\*** Contributions

#### • Long-run effects of corporate tax reforms

- Summers (81), Poterba and Summers (83), King and Fullerton (84), Auerbach (86), Auerbach and Hines (86), Hassett and Hubbard (02), Barro and Furman (18)
- $\circ~$  Miao (19), Gourio and Miao (10), Miao and Wang (14)

We reduce complex interactions to rescaling of frictions, exploit microdata

#### • Short-run stimulus effects

Hall and Jorgenson (67), House and Shapiro (08), Ohrn (18), Yagan (18), Zwick and Mahon (18), Maffini, Xing, Devereux (19), Lerche (19), Matray and Boissel (20), Chen et.al. (21), Winberry (21)

We focus on long-run and new dimensions of capital behavior

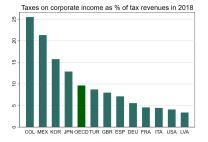
#### • Role of micro-level frictions for macro

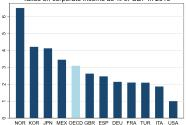
 Abel and Eberly (94, 96), Caballero and Engel (99, 07), Alvarez and Lippi (14), Alvarez, Le Bihan and Lippi (16), Baley and Blanco (21)

We examine interaction of frictions and corporate taxes

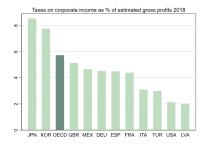
A2. Importance of Corporate Taxes

#### $\star$ Importance of Corporate Taxes

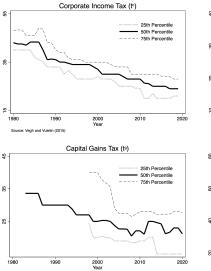




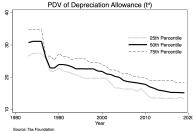
Taxes on corporate income as % of GDP in 2018




#### $\star$ General decreasing trends



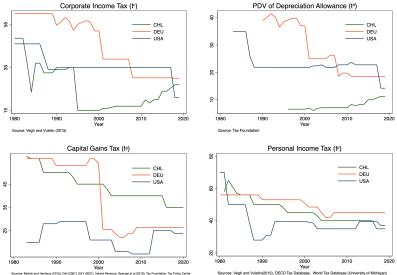
Sources: Bertels and Jenderny (2015), Dell (2007), E&Y (2021), Ireland Revenue, Spengel et al. (2019), Tax Foundation, Tax Policy Center





Sources: Vegh and Vuletin (2015), OECD Tax Database, World Tax Database (University of Michigan)

### **\*** Very persistent reforms at country-level



Sources: Bertels and Jenderny (2015), Dell (2007), E&Y (2021), Instand Revenue, Spengel et al. (2019), Tax Foundation, Tax Policy Center

28 / 21

# A3. General Hazard Model

Asymmetric Generalized Hazard Model

• Adjustment technology:

$$\begin{aligned} \theta_s &= \Theta(i_s, \mathrm{d}N_s^-, \mathrm{d}N_s^+, \vartheta_s^-, \vartheta_s^+) u_s \\ \Theta(i, \mathrm{d}N^+, \mathrm{d}N^-, \vartheta^-, \vartheta^+) &= \begin{cases} 0 & \text{if } i = 0 \\ \bar{\theta}^+ (1 - \mathrm{d}N) + \mathrm{d}N\vartheta^+ & \text{if } i < 0 \\ \bar{\theta}^- (1 - \mathrm{d}N) + \mathrm{d}N\vartheta^- & \text{if } i > 0. \end{cases} \end{aligned}$$

$$\circ \ N_t^{\pm} \sim Poisson(\lambda^{\pm}), \, \vartheta^{\pm} \sim_{i.i.d.} J^{\pm}(\varphi), \, \operatorname{Supp}(\vartheta^{\pm}) = [0, \bar{\theta}^{\pm}]$$

- Models of adjustment:
  - Standard Ss model:  $\lambda = 0$  and  $\bar{\theta}^+ = \bar{\theta}^-$ Sheshinski and Weiss (77)
  - Bernoulli fixed costs: Free adj. opportunity  $\vartheta^+ = \vartheta^- = 0$ Baley and Blanco (21)
  - Generalized hazard:  $\vartheta^+ = \vartheta^-$ Caballero and Engel (93)

## Asymmetric Generalized Hazard Model

#### • Firm Problem:

$$V(k_{0}, u_{0}) = \max_{\{T_{h}, i_{T_{h}}\}_{h=1}^{\infty}} \mathbb{E}\left[\int_{0}^{\infty} e^{-\rho s} \pi_{s} \, \mathrm{d}s - \sum_{h=1}^{\infty} e^{-\rho T_{h}} \left(\theta_{T_{h}} + p\left(i_{T_{h}}\right)i_{T_{h}}\right)\right]$$

• Hazard rate of adjustment  $\Lambda(\hat{k})$ : Adjustment prob.  $\Lambda(\hat{k}) dt$ 

## A4. Firm policy and HJB

### Sufficient optimality conditions

• Let 
$$r \equiv \rho - \mu - \sigma^2/2$$
 and  $\nu \equiv \mu + \xi^d$ 

•  $v(\hat{k})$  and the optimal policy  $\{\hat{k}^-, \hat{k}^{*-}, \hat{k}^{*+}, \hat{k}^+\}$  satisfy:

### 1 HJB:

$$rv(\hat{k}) = Ae^{\alpha \hat{k}} - \nu v'(\hat{k}) + \frac{\sigma^2}{2}v''(\hat{k})$$

~

#### **2** Value-matching:

$$\begin{aligned} v(\hat{k}^{-}) &= v(\hat{k}^{*-}) - \theta + p^{buy}(e^{\hat{k}^{-}} - e^{\hat{k}^{*-}}) \\ v(\hat{k}^{+}) &= v(\hat{k}^{*+}) - \theta + p^{sell}(e^{\hat{k}^{+}} - e^{\hat{k}^{*+}}) \end{aligned}$$

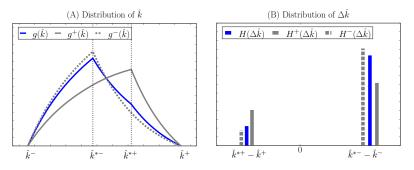
#### **8** Optimality and smooth-pasting:

$$\begin{array}{lll} v'(\hat{k}) &=& p^{buy} e^{\hat{k}}, & \hat{k} \in \left\{ \hat{k}^{-}, \hat{k}^{*-} \right\} \\ v'(\hat{k}) &=& p^{sell} e^{\hat{k}}, & \hat{k} \in \left\{ \hat{k}^{*+}, \hat{k}^{+} \right\} \end{array}$$

## A5. Distributions and KFE

### **Cross-sectional distributions**

- Distribution of capital-productivity ratio  $g(\hat{k})$ 
  - Conditional on last reset point:  $g^{\pm}(\hat{k})(\hat{k})$
  - $\circ\;$  Expectations in cross-section:  $\mathbb{E}, \mathbb{E}^{\pm}$
- Distribution of investment  $H(\Delta \hat{k}, \tau)$ 
  - Conditional on last reset point:  $H^{\pm}(\Delta \hat{k})$
  - Expectations of adjusters:  $\overline{\mathbb{E}}, \overline{\mathbb{E}}^{\pm}$



• Characterizing  $g(\hat{k}) \in \mathbb{C}$ 

• KFE: 
$$0 = \nu \frac{\mathrm{d}g(\hat{k})}{\mathrm{d}\hat{k}} + \frac{\sigma^2}{2} \frac{\mathrm{d}^2 g(\hat{k})}{\mathrm{d}\hat{k}^2}, \quad \forall \hat{k} \in \left(\hat{k}^-, \hat{k}^+\right) / \{\hat{k}^{*-}, \hat{k}^{*+}\}$$

► Border conditions:  $0 = g(\hat{k}^-) = g(\hat{k}^+)$ ;  $\int_{\hat{k}^-}^{\hat{k}^+} g(\hat{k}) d\hat{k} = 1$ 

► Irreversibility

$$\underbrace{\frac{\sigma^2}{2}\lim_{\hat{k}\downarrow\hat{k}^-}g'(\hat{k})}_{\text{freq. with }\Delta\hat{k}>0} = \underbrace{\frac{\sigma^2}{2}\left[\lim_{\hat{k}\uparrow\hat{k}^{*-}}g'(\hat{k}) - \lim_{\hat{k}\downarrow\hat{k}^{*-}}g'(\hat{k})\right]}_{\text{discontinuity due to entry}}$$

• Characterizing  $g^{\pm}(\hat{k}) \in \mathbb{C}$ 

• KFE: 
$$0 = \nu \frac{\mathrm{d}g^{\pm}(\hat{k})}{\mathrm{d}\hat{k}} + \frac{\sigma^2}{2} \frac{\mathrm{d}^2 g^{\pm}(\hat{k})}{\mathrm{d}\hat{k}^2}, \quad \forall \hat{k} \in \left(\hat{k}^-, \hat{k}^+\right) / \{\hat{k}^{*^{\pm}}\}$$

► Border conditions:  $0 = g(\hat{k}^-) = g(\hat{k}^+)$ ;  $\int_{\hat{k}^-}^{\hat{k}^+} g(\hat{k}) d\hat{k} = 1$ 

- $g(\hat{k})$  : firms' distribution
- $H^{\pm}(\Delta \hat{k}, \tau)$  : firms' distribution conditional on last reset  $\hat{k}^{\pm}$
- $g^{\pm}(\hat{k})$  : firms' distribution conditional on last reset  $\hat{k}^{\pm}$
- $\mathcal{N}^+$  &  $\mathcal{N}^-$  : frequency of of  $\Delta \hat{k} < 0$  and  $\Delta \hat{k} > 0$

Bayes' law

$$H(\Delta \hat{k}, \tau) = \frac{\mathcal{N}^{-}}{\mathcal{N}} H^{-}(\Delta \hat{k}, \tau) + \frac{\mathcal{N}^{+}}{\mathcal{N}} H^{+}(\Delta \hat{k}, \tau)$$
$$g(\hat{k}) = \frac{\mathcal{N}^{-}}{\mathcal{N}} \frac{\overline{\mathbb{E}}^{-}[\tau]}{\overline{\mathbb{E}}[\tau]} g^{-}(\hat{k}) + \frac{\mathcal{N}^{+}}{\mathcal{N}} \frac{\overline{\mathbb{E}}^{+}[\tau]}{\overline{\mathbb{E}}[\tau]} g^{+}(\hat{k})$$

## A6. Measuring Misallocation

## Measuring misallocation with microdata

- Challenge:  $g(\hat{k})$  is not observed
- Let  $\hat{k}^*(\Delta \hat{k})$  and  $\hat{k}_\tau(\Delta \hat{k})$  be given by

$$\hat{k}^*(\Delta \hat{k}) = \begin{cases} \hat{k}^{*-} & \text{if} \quad \Delta \hat{k} > 0\\ \hat{k}^{*+} & \text{if} \quad \Delta \hat{k} < 0, \end{cases}$$
$$\hat{k}_\tau(\Delta \hat{k}) = \hat{k}^*(\Delta \hat{k}) - \Delta \hat{k}.$$

- Two steps:
  - 1. Obtain  $\nu$ ,  $\sigma$ ,  $\hat{k}^{*-}$ ,  $\hat{k}^{*+}$
  - **2.** Obtain  $\mathbb{E}[\hat{k}]$  and  $\mathbb{V}[\hat{k}]$

#### Step 1

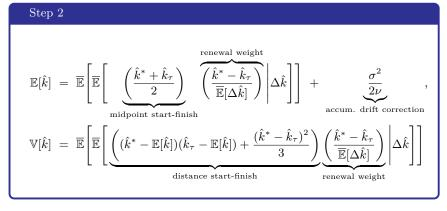
Let 
$$\Phi(\nu, \sigma^2) \equiv \log\left(\alpha A/(r + \alpha\nu - \alpha^2\sigma^2/2)\right)$$
. Then  

$$\nu = \frac{\overline{\mathbb{E}}[\Delta \hat{k}]}{\overline{\mathbb{E}}[\tau]}, \ \sigma^2 = \frac{\overline{\mathbb{E}}[(\hat{k}_{\tau} + \nu\tau)^2] - \overline{\mathbb{E}}[(\hat{k}^*)^2]}{\overline{\mathbb{E}}[\tau]}$$

$$\hat{k}^{*-} = \frac{1}{1-\alpha} \left[ \Phi(\nu, \sigma^2) - \log(p^{buy}) + \log\left(\frac{1 - \overline{\mathbb{E}}^-\left[e^{-\hat{r}\tau + \alpha\left(\hat{k}_{\tau} - \hat{k}^{*+}\right)\right]}{1 - \overline{\mathbb{E}}^-\left[\frac{p(\Delta \hat{k})}{p^{buy}}e^{-\hat{r}\tau + \hat{k}_{\tau} - \hat{k}^{*+}\right]}\right) \right]$$

$$\hat{k}^{*+} = \frac{1}{1-\alpha} \left[ \Phi(\nu, \sigma^2) - \log(p^{sell}) + \log\left(\frac{1 - \overline{\mathbb{E}}^+\left[e^{-\hat{r}\tau + \alpha\left(\hat{k}_{\tau} - \hat{k}^{*-}\right)\right]}{1 - \overline{\mathbb{E}}^+\left[\frac{p(\Delta \hat{k})}{p^{sell}}e^{-\hat{r}\tau + \hat{k}_{\tau} - \hat{k}^{*-}\right]}\right) \right]$$

- Drift =adjustment size  $\times$  frequency of adjustment
- Volatility =quadratic size without trend × frequency of adjustment
- $\Phi(\cdot) = \text{profitability to user cost } / p^{sell}, p^{buy} = \text{cost of investment}$
- Last term= PDV marginal profits over expected resale value



←

## A7. CIR and cumulative deviations

• Let  $\mathcal{M}(\hat{k})$  be equal to

$$\mathcal{M}(\hat{k}) = \begin{cases} \mathcal{M}^{buy} & \text{if } \hat{k} \in [\hat{k}^{-}, \hat{k}^{*-}] \\ \mathcal{M}^{sell} & \text{if } \hat{k} \in [\hat{k}^{*+}, \hat{k}^{+}], \end{cases}$$
$$\mathcal{M}^{buy} \equiv (\mathbb{E}^{-}[\hat{k}] - \mathbb{E}[\hat{k}])\overline{\mathbb{E}}^{-}[\tau] \frac{\mathbb{E}[\mathbb{P}^{+}]}{\mathbb{P}^{-+}} < 0,$$
$$\mathcal{M}^{sell} \equiv (\mathbb{E}^{+}[\hat{k}] - \mathbb{E}[\hat{k}])\overline{\mathbb{E}}^{+}[\tau] \frac{\mathbb{E}[\mathbb{P}^{-}]}{\mathbb{P}^{+-}} > 0.$$

• 
$$\mathbb{E}[\mathbb{P}^+] \equiv \Pr[\Delta \hat{k}' < 0] \text{ and } \mathbb{P}^{-+} \equiv \Pr[\Delta \hat{k}' < 0 | \Delta \hat{k} > 0]$$

•  $\mathbb{C}ov[\hat{k}, a]$  can be obtained as

$$\mathbb{C}ov[\hat{k},a] = \frac{1}{2\nu} \left( \mathbb{V}[\hat{k}] - \frac{\overline{\mathbb{E}}[(\hat{k}_{\tau} - \mathbb{E}[\hat{k}])^{2}\tau]}{\overline{\mathbb{E}}[\tau]} + \frac{\sigma^{2}}{2} \frac{\overline{\mathbb{E}}[\tau]}{2} (1 + \overline{\mathbb{CV}}^{2}[\tau]) \right),$$

 $\rightarrow$ 

## A7. Taxes

## Corporate income tax $t^c$ and deductions $\xi^d$

- Pay  $t^c$  on cash flow  $\pi_s$ , net of deductions  $\xi^d k_s$
- Since  $\xi^d \neq \xi^k$ , we distinguish deductions  $d_s$  from capital  $k_s$

$$\pi_s = Ay_s - t^c (Ay_s - \xi^d d_s) = \underbrace{(1 - t^c) Au_s^{1 - \alpha} k_s^{\alpha}}_{\text{after-tax profit rate}} + \underbrace{t^c \xi^d d_s}_{\text{deductions}}$$

where deductions evolve as:

$$\log d_s = \log d_0 - \xi^d s + \Sigma_{h:T_h \le s} \left( 1 + \frac{\theta_{T_h} + p\left(\Delta k_{T_h}\right) \Delta k_{T_h}}{d_{T_h^-}} \right)$$

### Personal income tax $t^p$ and capital gains tax $t^p$

• Equity held by a stockholder, with access to risk-less bond return  $\rho$ 

No-arbitrage: 
$$\underbrace{(1-t^p)\rho \,\mathrm{d}s}_{\text{bond return}} = \underbrace{(1-t^g)\frac{\mathbb{E}[\mathrm{d}P_s]}{P_s}}_{\text{capital gains}} + \underbrace{(1-t^p)\frac{D_s}{P_s}\,\mathrm{d}s}_{\text{dividends}}$$

- $P_s$  price per share, 1 share (normalization)
- $D_s$  dividend per share
- Let  $V_0$  be the firm's market value:

$$V_0 = P_0 = \frac{1 - t^p}{1 - t^g} \mathbb{E}_0 \left[ \int_0^\infty e^{-\frac{1 - t^p}{1 - t^g} \rho s} D_s \, \mathrm{d}s \right]$$

- $\circ~$  Firm maximizes cum-dividends market value of equity  $P_0$
- $\circ~$  Uses stockholder's discount  $(1-t^p)/(1-t^g)\rho$
- Dividend policy: tax capitalization view  $D_s \,\mathrm{d}s = \pi_s \,\mathrm{d}s - [\theta_s + p(\Delta k_s)\Delta k_s] \mathbb{D}(\Delta k_s \neq 0), \quad \mathbb{D} \sim Dirac$

## A7. Two cases: Additional Material

- Study macro outcomes under two polar cases
  - 1. Symmetry:  $\nu \to 0$  and  $\tilde{p}^{buy} = -\tilde{p}^{sell} = \tilde{p}$
  - **2.** Small idiosyncratic shocks:  $\sigma \rightarrow 0$
- Why?
  - ▶ Isolate the role of each friction
  - Characterize analytically macro elasticities to taxes

**CASE 1:**  $\nu \to 0$  and  $\tilde{p}^{buy} = -\tilde{p}^{sell} = \tilde{p}$ 

• Only fixed costs:  $x^{*+} = x^{*-} = 0$  and  $\bar{x} = \left(\frac{6\tilde{\theta}\sigma^2}{\alpha(1-\alpha)}\right)^{1/4}$ 

$$\mathbb{V}[\hat{k}] = \bar{x}^2/6; \qquad q = 1 - \frac{\tilde{\mathcal{U}}}{\tilde{r}} \frac{\alpha(1-\alpha)}{2} \mathbb{V}[\hat{k}]; \qquad \text{CIR} = \frac{1}{\sigma^2} \mathbb{V}[\hat{k}]$$

- $\circ~$  Lower  $t^c,$  decreases  $\tilde{\theta}$
- $\mathbb{V}[\hat{k}]$  and CIR fall, q increases if  $\rho > \sigma^2$
- Both frictions: marginal increase of smaller friction has no effect

$$\frac{\mathrm{d}M}{\mathrm{d}\tilde{\theta}}\Big|_{\tilde{\theta}=0,\;\tilde{p}>0}=0,\;\mathrm{for}\;M\in\{\mathbb{V}[\hat{k}],q,\mathrm{CIR}\}.$$

### CASE 2: $\sigma \to 0$

- Partial irreversibility has no effect
- Indifference curve for relevant steady-state moment

$$\mathbb{E}[x]\sqrt{\mathbb{V}[x]} = -\frac{\tilde{r}\tilde{\theta}}{\sqrt{12}\alpha(1-\alpha)}; \qquad \frac{\mathbb{E}[x]}{\mathbb{V}[x] + \mathbb{E}[x]^2} = -\left(\frac{\tilde{r}}{\nu} + \frac{\alpha+1}{2}\right),$$

• Macro outcomes

$$q = 1 - \frac{\tilde{U}}{\tilde{r}}(1-\alpha) \left(\mathbb{E}[x] + \frac{\alpha}{2}\mathbb{V}[x]\right); \quad \text{CIR} = 0.$$

- ► Lower  $t^c$ , decreases  $\tilde{\theta}$
- ▶  $\mathbb{V}[\hat{k}]$  and  $|\mathbb{E}[x]|$  fall, ambiguous effect on q

# A10. Observability

## Parameters and policy from microdata

- Use  $\overline{\mathbb{E}}[\cdot]$  to denote expectations conditional on adjustment
- Assume for simplicity  $\hat{k}^{\pm} = \mathbb{E}[\hat{k}]$
- We recover stochastic process  $(\nu, \sigma^2)$  as:

$$u = \frac{\overline{\mathbb{E}}[\Delta \hat{k}]}{\overline{\mathbb{E}}[\tau]} ; \sigma^2 = \frac{\overline{\mathbb{E}}[(\nu \tau - \Delta \hat{k})^2]}{\overline{\mathbb{E}}[\tau]}$$

- $\circ$  Drift = frequency  $\times$  average of investment
- $\circ$  Volatility = frequency  $\times$  dispersion of investment
- We recover the **reset capital**  $\hat{k}^*$  as:

$$\hat{k}^* = \frac{1}{1-\alpha} \left[ \Phi + \log \left( \frac{1-\overline{\mathbb{E}} \left[ e^{-\hat{r}\tau - \alpha \Delta \hat{k}} \right]}{1-\overline{\mathbb{E}} \left[ e^{-\hat{r}\tau - \Delta \hat{k}} \right]} \right) \right]$$
  
where  $\Phi \equiv \log \left( \frac{\alpha(1-t^c)}{(1-t^d)p(\hat{r}+\alpha\nu-\alpha^2\sigma^2/2)} \right)$ 

Cross-sectional moments from microdata

• We recover **cross-sectional moments** as:

$$\begin{split} \mathbb{E}[\hat{k}] &= \hat{k}^* + \frac{1}{2\nu} \left( \sigma^2 - \frac{\overline{\mathbb{E}}[\Delta \hat{k}^2]}{\overline{\mathbb{E}}[\tau]} \right) \\ \mathbb{V}[\hat{k}] &= \frac{(\hat{k}^* - \mathbb{E}[\hat{k}])^3 - \overline{\mathbb{E}}\left[ \left( \hat{k}_\tau - \mathbb{E}[\hat{k}] \right)^3 \right]}{3\overline{\mathbb{E}}[\Delta \hat{k}]} \\ \mathbb{C}ov[\hat{k}, a] &= \frac{1}{2\nu} \left[ \mathbb{V}[\hat{k}] - \frac{\overline{\mathbb{E}}[\tau \hat{k}_\tau^2]}{\overline{\mathbb{E}}[\tau]} + \frac{\sigma^2}{2} \overline{\mathbb{E}}[\tau] \left( 1 + \overline{\mathbb{CV}}^2[\tau] \right) \right] \\ \end{split}$$
where  $\hat{k}_\tau = \hat{k}^* + \Delta \hat{k}$ 

• Intuition for  $\mathbb{V}[\hat{k}]$ :

• If 
$$\hat{k}^* = \mathbb{E}[\hat{k}]$$
:  $\mathbb{V}[\hat{k}] = (1/3) \underbrace{\overline{\mathbb{E}}[\Delta k]^2}_{\text{size}} \underbrace{\overline{\mathbb{E}}\left[\left(\Delta k / \overline{\mathbb{E}}[\Delta k]\right)^3\right]}_{\text{dispersion}}$ 

- Large investments  $\implies$  Signals large  $\hat{k}$
- $\circ~$  Dispersed investments  $\implies~$  Large  $\hat{k}$  more representative

## Calibration and Estimation

• Externally-set parameters: match Chilean averages 1980–2011

► Taxes:

$ au^p$	$ au^g$	$ au^c$	$\xi^d$	z
0.471	0.471	0.260	0.070	0.547

► Technology:

ρ	$\mu$	$\alpha$	$p^{\mathrm{buy}}$	$p^{\mathrm{sell}}$
0.066	0.033	0.720	2.000	1.900

• 
$$(p^{\text{buy}}, p^{\text{sell}})$$
 :  $Y/K = 0.36$   
•  $p^{\text{buy}} - p^{\text{sell}}$  to match price wedge of 5%

• Estimated parameters with microdata

-

Recovering macro outcomes from microdata

#### Average macro outcomes in Chile 1980–2011

Investment Policy	Capital Allocation			
Difference in reset capitals $(\hat{k}^{*+} - \hat{k}^{*-})$	0.372	Variance	0.099	
Exogenous price wedge	0.183	Both frictions	0.067	
PDV of capital-productivity ratio	0.189	Irreversibility	0.032	
Capital Valuation		Capital Fluctuations		
Aggregate $q$	1.041	CIR	2.509	
$\begin{array}{c} \text{Aggregate } q \\ \text{Productivity} \end{array}$	$1.041 \\ 1.050$	CIR Variance	$2.509 \\ 1.821$	
		00		

• Direct and indirect effects of after-tax frictions